Start time: _____

| Name: | Sec |
|-------|---------|
| | |

Section: A / B


End time: _____

| Date: _ | |
|---------|-------|
| Honor | Code: |

Signature: _____

This exam is closed book, closed notes, closed computer, closed calculator, etc. You may only use (1) the midterm "cheat sheet" from the course page, and (2) a single double-sided letter sheet of notes. You have **2.5 hours.** Read the problem descriptions carefully and write your answers clearly and *legibly* in the space provided. Circle or otherwise indicate your answer if it might not be easily identified. You may use extra sheets of paper, stapled to your exam, if you need more room, as long as the problem number is clearly labeled and your name is on the paper. If you attached extra sheets indicate on your main exam paper to look for the extra sheets for that problem.

You <u>do</u> need to include module imports (if relevant for your code), but <u>do not</u> need to include comments, docstrings or constants in your code.



| Question | Points | Score |
|--------------------|--------|-------|
| Warming up | 16 | |
| Slice and dice | 12 | |
| Function calls | 8 | |
| T/F | 8 | |
| We've got problems | 16 | |
| Coding | 16 | |
| Turtle fun | 10 | |
| Total: | 86 | |

Question 1: Warming up [16 points]

(a) (3 points) Write an appropriate docstring for the following function, which computes the volume of a sphere.

```
def vol(radius):
    return 4/3*3.1415*radius**3
    Solution:
    """
```

```
Compute the volume of a sphere
Args:
radius: Radius of the sphere
Returns: Volume as a float
```

(b) (5 points) A bingo ball set contains 75 balls. Each ball is labeled with a letter (one of "B", "I", "N", "G" or "O") and a number. The balls with the letter "B" are numbered 1-15 inclusive, "I" 16-30, "N" 31-45, "G" 46-60 and "O" 61-75. Write a function named bingo that returns a string with the label for a random bingo ball. For example:

```
>>> bingo()
'B3'
>>> bingo()
'N31'
>>> bingo()
'G52'
'
```

| Solution: from random import randint |
|---|
| <pre>def bingo():</pre> |
| <pre>letter=randint(0,4)</pre> |
| return "BINGO"[letter] + str(letter*15 + randint(1,15)) |

(c) (8 points) Quick coding: Write two functions, one using a for loop and the other using a while loop, to print the numbers from 1 to 100 inclusive, in ascending order, one number per line, which are multiples of either 3 or 5.

Solution:

There was some ambiguity around how to interpret "either", i.e. would that exclude numbers that are multiples of both 3 and 5. The intent was to interpret "or" in the logical sense, i.e. 3, 5 and 15 would all be printed. Both interpretations were accepted. To exclude 15, you could change the conditional expression to (i % 3 == 0) != (1 % 5 == 0).

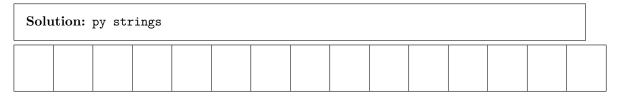
Question 2: Slice and dice [12 points]

Given the variables **s** and **t** with the following values:

>>> s
'many string'
>>> t
'copies in cs150'

Evaluate the following expressions and provide the resulting value in the boxes, one character per box. Fill in any unused boxes at the end of the string. Make sure upper case letters can be clearly distinguished from lower case letters.

(a) t[2] + s[3] + s[4:] + s[5]



(b) t[::5] * 3



```
(c) (s[0] + s[3:5]).upper() + t[10:]
```

| Solution: MY cs150 | | | | | | | | | | | | | | |
|--------------------|--|--|--|--|--|--|--|--|--|--|--|--|--|--|
| | | | | | | | | | | | | | | |

(d) s[-1] + t[1] + " " + t[:8:5]

| Solution: go cs | | | | | | | | | | | | | | |
|-----------------|--|--|--|--|--|--|--|--|--|--|--|--|--|--|
| | | | | | | | | | | | | | | |

Question 3: Function calls [8 points]

Consider the following Python code:

```
def bar(x, y):
    print(x + y)
    return x * 2

def foo(x):
    y = x
    for i in range(len(x)):
        y = y + bar(x[:i], y)
    return int(y)
```

y = foo("23")

(a) After execution the value of y is:

(a) **_____2322**

(b) What if anything is printed during execution?

Solution: 23 223

Question 4: T/F [8 points]

For each of the statements below state whether they are True or False.

- (a) <u>F</u> sorted(["alpha", "charlie", "Bravo", "Delta"]) would evaluate to ["alpha", "Bravo", "charlie", "Delta"].
- (b) <u>**T**</u> 8 % 3 + 3 * (8 // 3) evaluates to 8
- (c) $\underline{\mathbf{F}}$ A while loop requires that we know the number of iterations to execute before the loop starts
- (d) <u>T</u> The following two functions return identical results for all possible integer inputs def f(a, b): return 2 * a + b + 1

```
def g(a, b):
return (2 * a) + (b + 1)
```

- (e) _____ After this code executes x has the value 12
 x = 0
 for i in "ab":
 for j in range(3):
 x += 1 + j
- (f) $\underline{\mathbf{F}}$ The following code will raise an error when the argument is a string, but execute successfully when the argument is a list of integers.

```
def mystery(arg):
    for i in range(len(arg)):
        print(arg[i] * i)
```

- (g) ____ The following code will have an infinite loop for all possible user inputs i = input("Enter your name: ") while len(i) > 0: i = i[0:]
- (h) _____ After this code executes len(a) will be 3
 a = [1, 2, 3]
 b = a.pop(1)

Question 5: We've got problems [16 points]

(a) The function below has two integer parameters, **a** and **b**. The function works as desired, however, it uses bad coding style. Rewrite the function to have identical behavior, but to be as concise as possible and implemented with good style.

```
def could_be_better(a, b):
    if b >= 8:
        return False
    elif b <= 5 and False:
        return True
    elif a == -10 or b > 5:
        return False
    else:
        return True
```

Solution: def better(a, b): # Also accepted: # return not (a == -10 or b > 5) return a != -10 and b <= 5</pre>

(b) The following function was designed to return True if the elements of a list are sorted in ascending order (i.e. $x_i \leq x_{i+1}$) and False otherwise. An empty list is considered sorted. There are several problems with this code including at least one syntax error, one runtime error and one logical error (the code executes but produces incorrect results). Identify and describe one syntax error, one runtime error and one logical error (for three errors total), which are not variations of the same issue. Your problems should impact correctness, not just style. You do not need to fix the errors.

```
def issorted("seq"):
    for i in range(len(seq)):
        if seq[i] > seq[i+1]:
            return False
    return False
```

Solution:

- 1. Syntax Error: Function parameter seq specified as a string literal not an identifier.
- 2. Runtime Error: In the last iteration, when i is len(seq)-1, there will be an out of range of error because seq[i+1] is beyond the end of the list.
- 3. Logical Error: The final return statement should be **return True** because at that point we know the list is in sorted order (if not, the function would have already returned False).

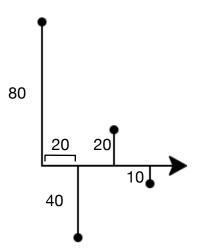
Question 6: Coding [16 points]

Write a function named closest_to that takes two parameters, a filename as a string and an integer target, and returns the integer in the file closest to target. The file will have one integer per line, and is guaranteed to contain at least one integer. If multiple values are equally close to target you can return any of those values. For example if the file contained 10, 6, -3 and 20, and the target is 0, your function should return the integer -3. Your implementation can include other functions if that is helpful to you but doing so is not required.

```
Solution:
def closest_to(filename, target):
  with open(filename, "r") as file:
    values = []
    for line in file:
       values.append(int(line))
    closest = values[0]
    closest_dist = abs(closest - target)
    for value in values:
       dist = abs(value - target)
       if dist <= closest_dist:
            closest_dist = dist
            closest = value
    return closest
```

```
Question 7: Turtle fun [10 points]
   from turtle import *
   def shape(x):
       forward(x)
       dot(5)
       backward(x)
   value=80
   while abs(value) >= 10:
       if value > 0:
           left(90)
           shape(value)
           right(90)
       else:
           right(90)
           shape(-value)
           left(90)
       forward(20)
       value = value / -2
```

Using the grid below, draw the image that would be created by the above code. Label your grid so all relevant dimensions and angles are clear. Assume that the turtle is initially at the origin, facing right.



Page intentionally left blank.